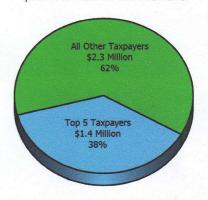


All Tax Type Sources 10/1/2012 to 9/30/2014 \$3.7 Million in 24 Months



Macon County Summary 10/1/2012 to 9/30/2014

All Tax Types

Last 12 Month Avg \$ 151,873

High Last 12 Months \$ 215,988 (Oct-13)

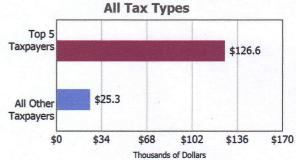
Low Last 12 Months \$ 123,283 (Nov-13)

This Period (24 Months) \$ 3,662,308

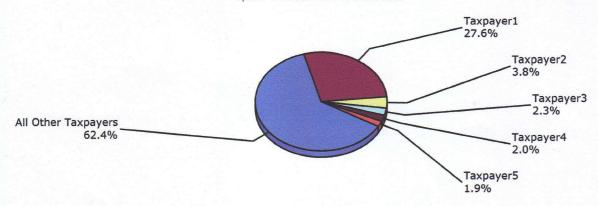
Same Period Last Year \$ 3,527,508 Change \$ 134,800 3.82%

можения в подерностью под туроводить для учествення от отношения от отношения от отношения от отношения от отн

Macon County Change 10/1/2012 to 9/30/2014



All Tax Type Sources 10/1/2012 to 9/30/2014 \$3.7 Million in 24 Months



This report is prepared by PRA Government Services LLC and is considered PRIVATE/PROPRIETARY/LOCK /RESTRICTED: Contains private and/or proprietary information and may only be used for authorized business purposes and only by authorized individuals. Must be stored in locked files when not in use. If you have any questions about your Dashboard, contact Client Relations at ClientRelations@revds.com or (800) 556-7274, option 2.



Top 5 Business Classifications

Prev. Rank **NAIC Description** Rank Taxes % of Total **NAIC Code** 1 Credit Unions 522130 \$1,016,765 56.3% 2 2 Supermarkets and Other Grocery (except 445110 \$376,112 20.8% Convenience) Stores 3 3 Limited-Service Restaurants 722211 \$169,202 9.4% 4 7 Air-Conditioning and Warm Air Heating Equipment 333415 \$140,980 7.8% and Commercial and Industrial Refrigeration 5 Tobacco and Tobacco Product Merchant 5 424940 \$102,211 5.7% Wholesalers

Taxes By Type 10/1/2012 to 9/30/2014

Тах Туре	Percent		
Sales Tax	39.0%		
Occupational Tax	37.8%		
Business License	10.2%		
Tobacco Tax	7.4%		
Consumers Use Tax	5.6%		

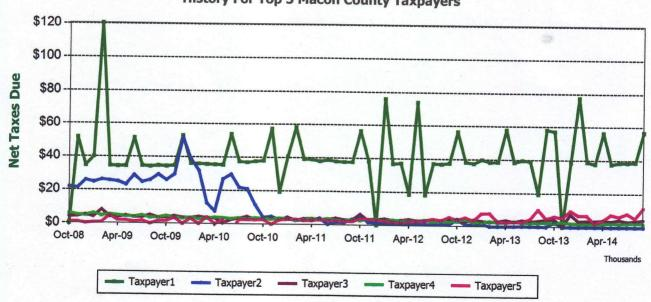
Top 5 Business Classifications Showing Most Growth In Taxes

Rank	NAIC Description	NAIC Code	Change	% of Total Change
1	Credit Unions	522130	\$48,994	24.9%
2	Air-Conditioning and Warm Air Heating Equipment and Commercial and Industrial Refrigeration Equipmen	333415	\$44,735	22.7%
3	Warehouse Clubs and Supercenters	452910	\$42,948	21.8%
4	Highway, Street, and Bridge Construction	237310	\$39,429	20.0%
5	Colleges, Universities, and Professional Schools	611310	\$20,577	10.5%

Taxes By Tax Rate 10/1/2012 to 9/30/2014

Tax Rate	Percent
General	47.5%
Occupational	22.9%
VA Employees	13.6%
License Fee	8.9%
Taxable Amount	7.2%

History For Top 5 Macon County Taxpayers



This report is prepared by PRA Government Services LLC and is considered PRIVATE/PROPRIETARY/LOCK /RESTRICTED: Contains private and/or proprietary information and may only be used for authorized business purposes and only by authorized individuals. Must be stored in locked files when not in use. If you have any questions about your Dashboard, contact Client Relations at ClientRelations@revds.com or (800) 556-7274, option 2.